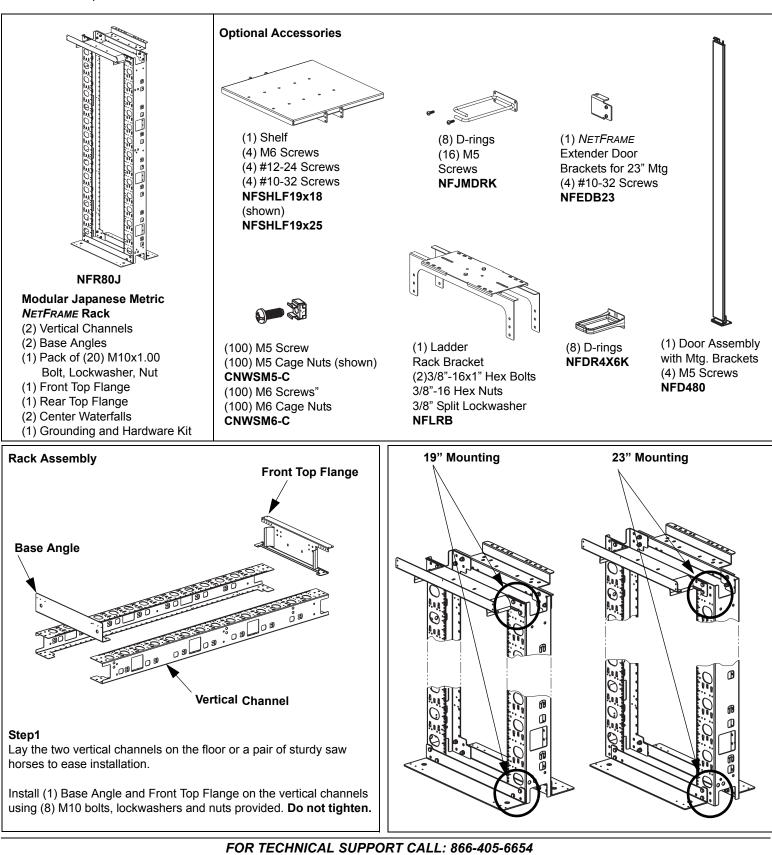


Modular Japanese Metric *NETFRAME* Rack and Accessories

Part Numbers: NFR80J, NFD480, CNWSN5-C, CNWSM6-C, NFJMDRK, NFDR4X6K NFSHLF19X18, NFSHLF19X25, NFLRB, NFEDB23

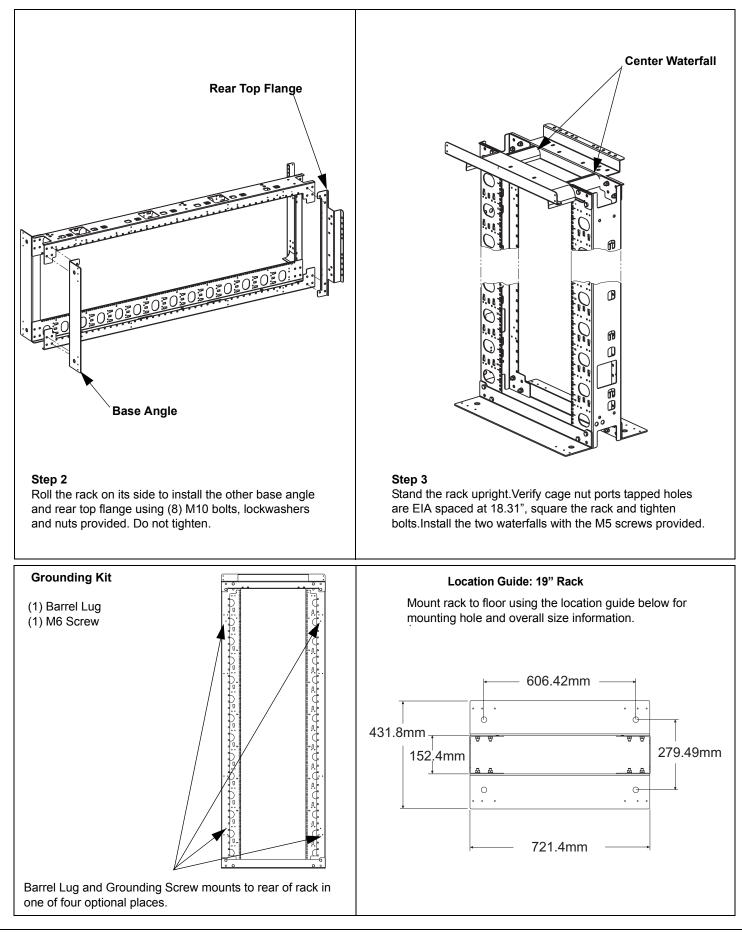
INSTRUCTIONS CM286B

© Panduit Corp. 2012



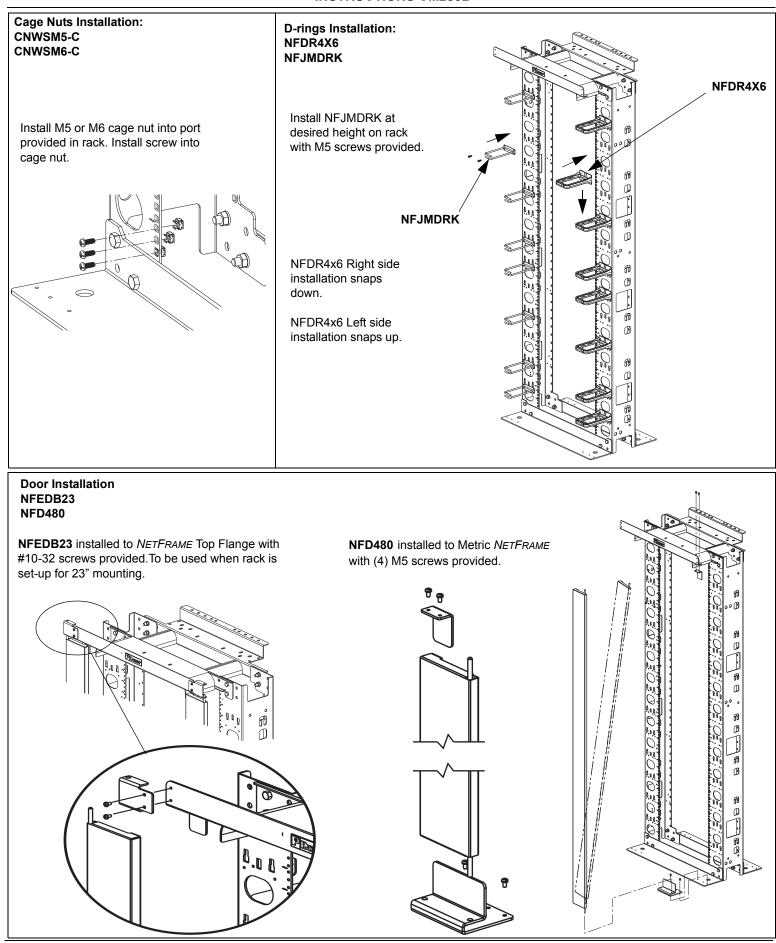
Page 1 of 4

INSTRUCTIONS CM286B



FOR TECHNICAL SUPPORT CALL: 866-405-6654

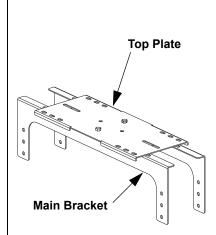
INSTRUCTIONS CM286B

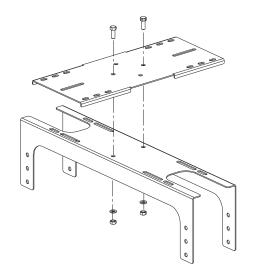


FOR TECHNICAL SUPPORT CALL: 866-405-6654

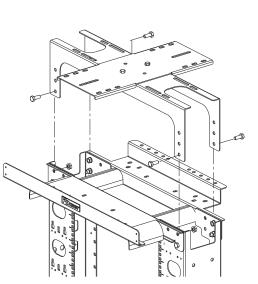
INSTRUCTIONS CM286B

Ladder Rack Bracket Installation NFLRB





NFLRB Top Plate can be assembled perpendicular to Main Bracket to support parallel runs of ladder rack.



NFLRB assembles to NFR80J using M10 hex bolt, nut, and lockwasher provided with NFR80J.

Shelf Installation NFSHLF19X18, NFHSLF19X25

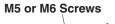
NFLRB Top Plate attaches to

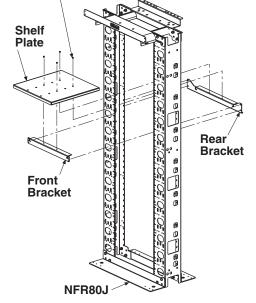
Main Bracket with (2) 3/8"-16x1"

hex bolts, 3/8"-16 hex nuts and

3/8" split-lockwashers provided

Attach Rear Bracket to rear of rack at desired height with M5 or M6 screws. Attach Front Bracket to front of rack at desired height with M5 or M6 screws. Attach Shelf Plate to Front and Rear Brackets with the M5 or M6 screws. The Shelf Plate "C" Channel mates with the bracket "J' Slot to provide adjustable mounting. Can be mounted "flush" or extended 6 inches.





"C" Channel "J" Slot 000 T n R و و و و و و و و 8 D 000 6 in. ſ Flush Mount Mount 00 æ 0 D fi C,

For Worldwide Subsidiaries and Sales Offices visit Web Site: www.panduit.com



Ņ

Ы

Technical Support Phone:866-405-6654 Fax: 708-444-6993